

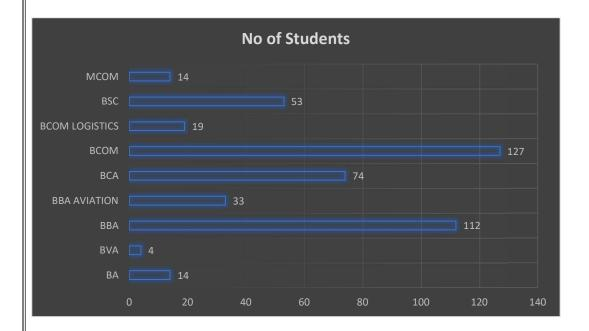
# IQAC CURRICULUM FEEDBACK – STUDENT ANALYSIS

**ACADEMIC YEAR 2023-24** 

## **STUDENT FEEDBACK 2023-24**

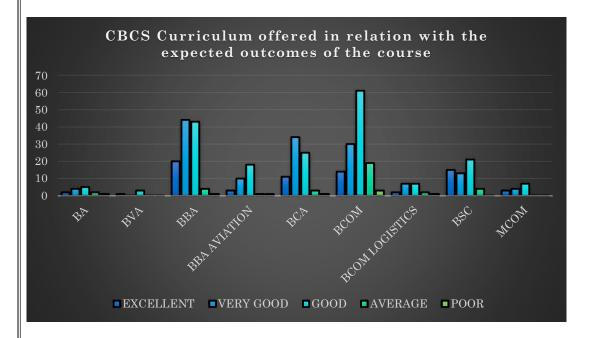
The feedback was collected to evaluate the academic and curriculum-related activities within the college and the data collected were analysed and interpreted for effective actions to be taken. The feedback was collected for the quality improvement and enhancement of curriculum-related activities in the college.

	No of
Programme	Students
BA	14
BVA	4
BBA	112
BBA AVIATION	33
BCA	74
BCOM	127
BCOM LOGISTICS	19
BSC	53
MCOM	14
TOTAL	450



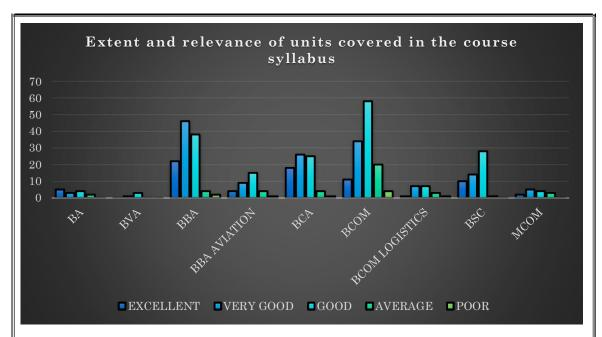
#### Curriculum offered in relation with the expected outcomes of the course

Programme	EXCELLENT	VERY GOOD	GOOD	AVERAGE	POOR
BA	2	4002	4 5		1
BVA	1		0 3	0	0
BBA	20	4	4 43	4	1
BBA AVIATION	3	1	0 18	1	1
BCA	11	3	4 25	3	1
BCOM	14	3	0 61	19	3
BCOM LOGISTICS	2		7 7	2	1
BSC	15	1	3 21	4	0
MCOM	3		4 7	0	0
TOTAL	71	14	6 190	35	8



#### Extent and relevance of units covered in the course syllabus

		VERY			
Programme	EXCELLENT	GOOD	GOOD	AVERAGE	POOR
BA	5	3	4	2	0
BVA	0	1	3	0	0
BBA	22	46	38	4	2
BBA AVIATION	4	9	15	4	1
BCA	18	26	25	4	1
BCOM	11	34	58	20	4
BCOM LOGISTICS	1	7	7	3	1
BSC	10	14	28	1	0
MCOM	2	5	4	3	0
TOTAL	73	145	182	41	9

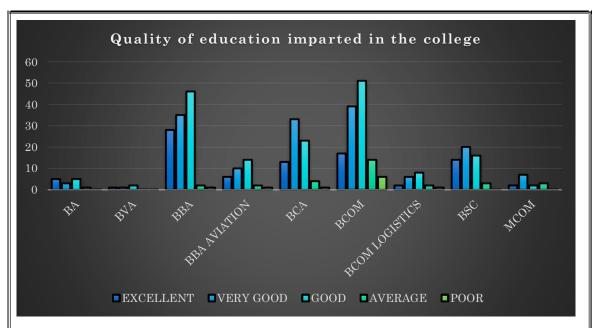


Overall academic atmosphere in knowledge dissemination and enrichment

Programme	EXCELLENT	VERY GOOD	GOOD	AVERAGE	POOR
BA	6	4	2	0	2
BVA	0	1	3	0	0
BBA	27	39	36	10	0
BBA AVIATION	5	9	15	1	3
BCA	18	24	21	8	3
BCOM	13	41	47	19	7
BCOM LOGISTICS	3	5	7	3	1
BSC	13	13	22	3	2
MCOM	3	4	5	2	0
TOTAL	88	140	158	46	18

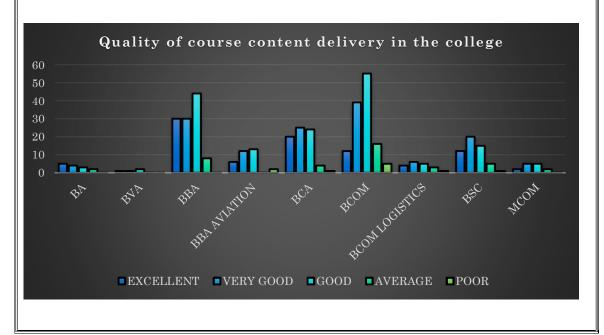
#### Quality of education imparted in the college

Programme	EXCELLENT	VERY GOOD GOOD		AVERAGE	POOR	
BA	5	3	5	1	0	
BVA	1	1	2	0	0	
BBA	28	35	46	2	1	
BBA AVIATION	6	10	14	2	1	
BCA	13	33	23	4	1	
BCOM	17	39	51	14	6	
BCOM LOGISTICS	2	6	8	2	1	
BSC	14	20	16	3	0	
MCOM	2	7	2	3	0	
TOTAL	88	154	167	31	10	



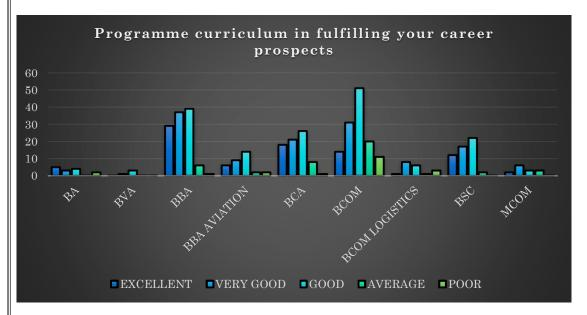
Quality of course content delivery in the college

		VERY			
Programme	EXCELLENT	GOOD	GOOD	AVERAGE	POOR
BA	5	4	3	2	0
BVA	1	1	2	0	0
BBA	30	30	44	8	0
BBA AVIATION	6	12	13	0	2
BCA	20	25	24	4	1
BCOM	12	39	55	16	5
BCOM LOGISTICS	4	6	5	3	1
BSC	12	20	15	5	1
MCOM	2	5	5	2	0
TOTAL	92	142	166	40	10



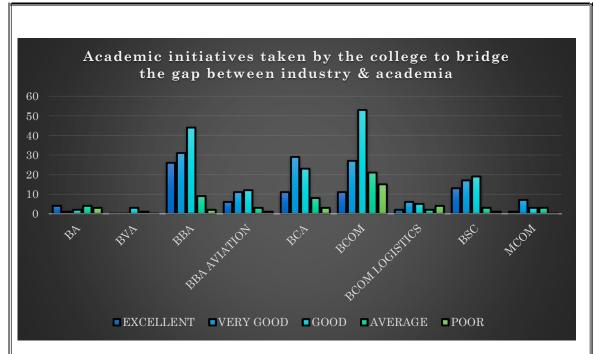
#### Programme curriculum in fulfilling your career prospects

Programme	EXCELLENT	VERY GOOD GOOD		AVERAGE	POOR	
BA	5	3	4	0	2	
BVA	0	1	3	0	0	
BBA	29	37	39	6	1	
BBA AVIATION	6	9	14	2	2	
BCA	18	21	26	8	1	
BCOM	14	31	51	20	11	
BCOM LOGISTICS	1	8	6	1	3	
BSC	12	17	22	2	0	
MCOM	2	6	3	3	0	
TOTAL	87	133	168	42	20	



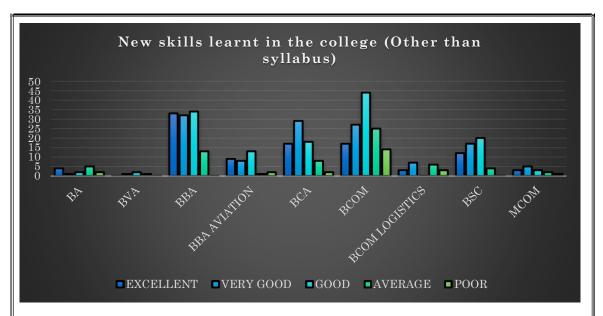
Academic initiatives taken by the college to bridge the gap between industry & academia

Programme	EXCELLENT	VERY GOOD	GOOD	AVERAGE	POOR
BA	4	1	2	4	3
BVA	0	0	3	1	0
BBA	26	31	44	9	2
BBA AVIATION	6	11	12	3	1
BCA	11	29	23	8	3
BCOM	11	27	53	21	15
BCOM LOGISTICS	2	6	5	2	4
BSC	13	17	19	3	1
MCOM	1	7	3	3	0
TOTAL	74	129	164	54	29



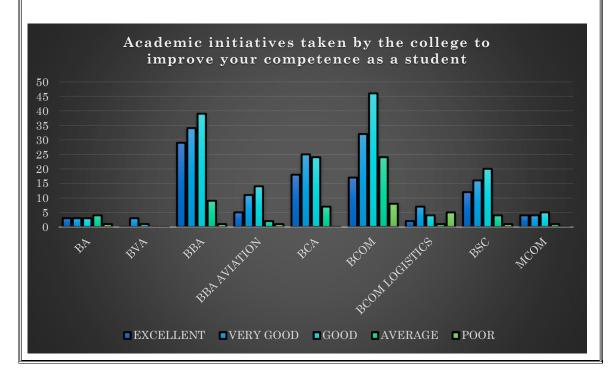
New skills learnt in the college (Other than syllabus)

Programme	EXCELLENT	VERY GOOD	GOOD	AVERAGE	POOR
BA	4	1	2	5	2
BVA	0	1	2	1	0
BBA	33	32	34	13	0
BBA AVIATION	9	8	13	1	2
BCA	17	29	18	8	2
BCOM	17	27	44	25	14
BCOM LOGISTICS	3	7	0	6	3
BSC	12	17	20	4	0
MCOM	3	5	3	2	1
TOTAL	98	127	136	65	24



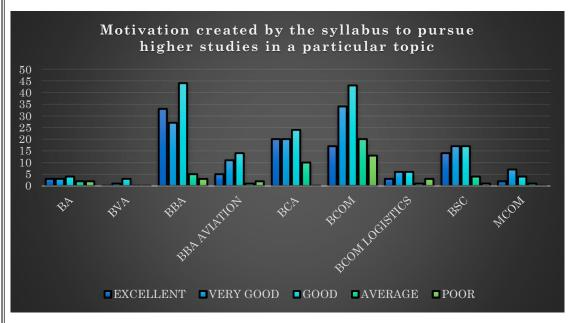
Academic initiatives taken by the college to improve your competence as a student

Programme	EXCELLENT	VERY GOOD	GOOD	AVERAGE	POOR
BA	3	3	3	4	1
BVA	0	3	1	0	0
BBA	29	34	39	9	1
BBA AVIATION	5	11	14	2	1
BCA	18	25	24	7	0
BCOM	17	32	46	24	8
BCOM LOGISTICS	2	7	4	1	5
BSC	12	16	20	4	1
MCOM	4	4	5	1	0
TOTAL	90	135	156	52	17



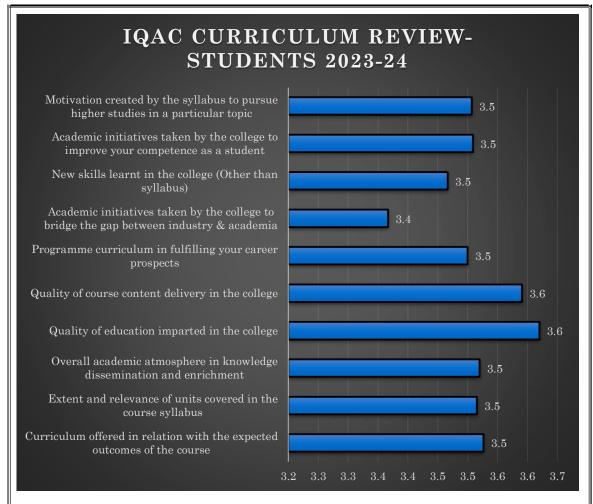
### Motivation created by the syllabus to pursue higher studies in a particular topic

		VERY			
Programme	EXCELLENT	GOOD	GOOD	AVERAGE	POOR
BA	3	3	4	2	2
BVA	0	1	3	0	0
BBA	33	27	44	5	3
BBA AVIATION	5	11	14	1	2
BCA	20	20	24	10	0
BCOM	17	34	43	20	13
BCOM LOGISTICS	3	6	6	1	3
BSC	14	17	17	4	1
MCOM	2	7	4	1	0
TOTAL	97	126	159	44	24



ACADEMIC FEEDBACK	EXCELLENT	VERY GOOD	GOOD	AVERAGE	POOR	WEIGHTED AVERAGE
Curriculum offered						
in relation with the						
expected outcomes	_,		400	a <b>-</b>		
of the course	71	146	190	35	8	3.5
Extent and relevance						
of units covered in						
the course syllabus	73	145	182	41	9	3.5
Overall academic						
atmosphere in						
knowledge						
dissemination and						
enrichment	88	140	158	46	18	3.5

Quality of education imparted in the college	88	154	167	31	10	3.6
Quality of course content delivery in the college	92	142	166	40	10	3.6
Programme curriculum in fulfilling your career prospects	87	133	168	42	20	3.5
Academic initiatives taken by the college to bridge the gap between industry &						
academia	74	129	164	54	29	3.4
New skills learnt in the college (Other than syllabus)	98	127	136	65	24	3.5
Academic initiatives taken by the college to improve your competence as a student	90	135	156	52	17	3.5
Motivation created by the syllabus to pursue higher studies in a						
particular topic	97	126	159	44	24	3.5



#### Student Feedback 2023-24

The feedback was taken from the students regarding the overall curriculum delivery and evaluation. The feedback collected was analysed and interpreted. The following points were concluded from the feedback received.

- The students believe that the Curriculum offered in relation with the expected outcomes of the course is very good (3.5/5)
- Most of them agree that the extent and relevance of units covered in the course syllabus are very good (3.5/5)
- Majority of the students are happy with the overall academic atmosphere in knowledge dissemination and enrichment (3.5/5)
- ullet The quality of education imparted in the college was rated by the students as 3.6 in a scale of 5
- Most students agree that the quality of course content delivery in the college is very good (3.6/5)
- The students agree that the programme curriculum is fulfilling their career prospects (3.5/5)
- The academic initiatives taken by the college to bridge the gap between industry & academia were rated 3.4/5 and the students rated new skills learnt in the college (other than syllabus) as 3.5/5

•	The academic initiatives taken by the college to improve your competence as a student was rated
•	3.5/5 Most students agree upon the motivation created by the syllabus to pursue higher studies in a
	particular topic (3.5/5)
•	Compared to last academic year the students have rated all the parameters better and their
	satisfaction level has increased.